

FY 2018 Half Year Results Investor Presentation

28 February 2018

SH¹

Simon Morrison MANAGING DIRECTOR Ravin Raj CHIEF FINANCIAL OFFICER



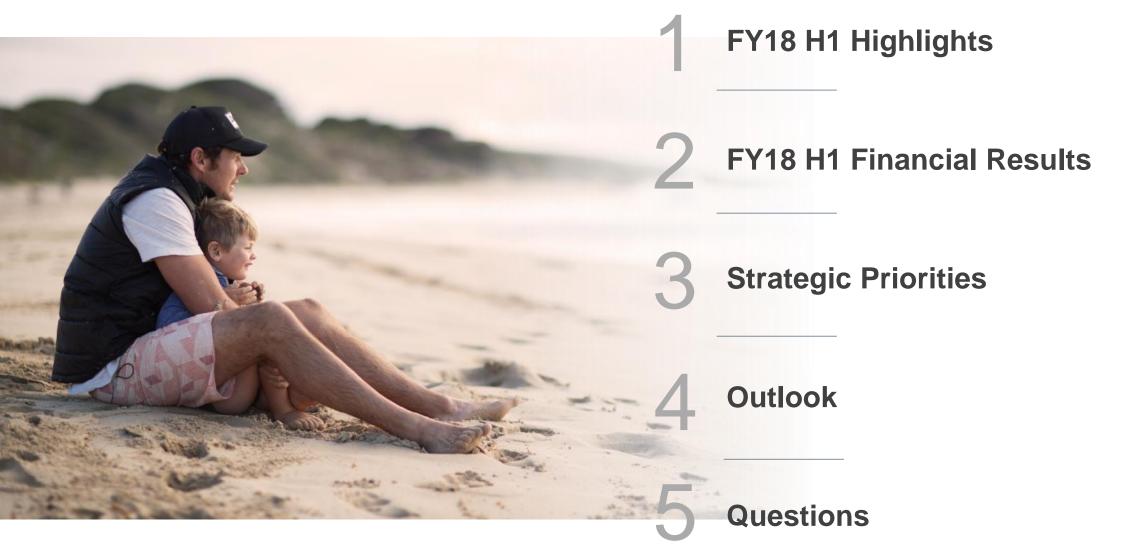
Disclaimer

This presentation contains certain forward-looking statements with respect to the financial condition, results of operations and business of Shine Corporate Ltd and certain plans and objectives of the management of Shine Corporate Ltd. Such forward-looking statements involve both known and unknown risks, uncertainties, assumptions and other important factors which are beyond the control of Shine Corporate Ltd and could cause the actual outcomes to be materially different from the events or results expressed or implied by such statements. Shine Corporate Ltd and none of its officers, advisers or any other person makes any representation, assurance or guarantee as to the accuracy or likelihood of fulfilment of any forward looking statements or any outcomes expressed or implied by any forward looking statements.

The information contained in this presentation does not take into account investment objectives, financial situation or particular needs. Before making an investment decision, investors should consider their own needs and situation and, if necessary, seek professional advice. To the maximum extent permitted by law, none of Shine Corporate Ltd, its directors, employees or agents, nor any other person accepts any liability for any loss arising from the use of this presentation or its contents or otherwise arising out of, or in connection with it.

Agenda







Highlights

Simon Morrison – Managing Director

IMAGE The Darling Downs – the birthplace of Shine – in Southern Queensland

FY18 H1 Results Presentation | ABN 93 162 817 905

Always Pursue Justice

"Take it from me... now more than ever our community needs people to stand up for them against wrongdoing."

ERIN BROCKOVICH



Corporate Overview



 Shine Group
of Companies
 SHINE LAWYERS
RIGHT WRONG.
 SEPHEN BROWNE
 Image: Companies

 Obestwilsonbuckley
 Sciaccas
 emanate
 Image: Companies
 Image: Companies

- One of Australia's largest providers of litigation and specialist resolution services
- Continues an 'inch wide mile deep' strategy of litigation
- Strong and capable Management with industry experience
- Advanced, customer-focused technology platform with further improvements to come
- Now poised for growth

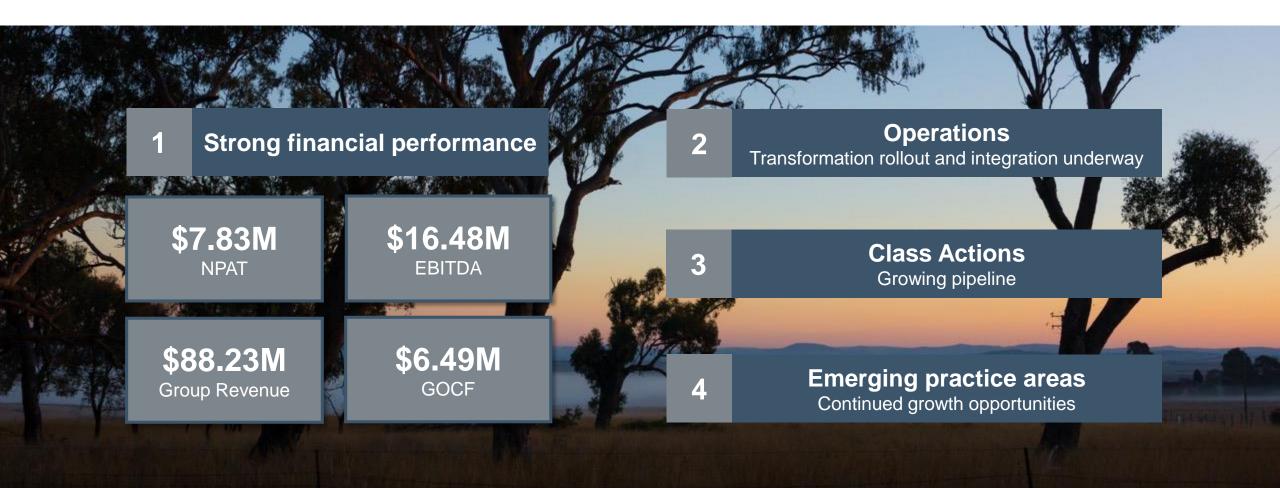
S	hine Lawyers	
Personal Injury (motor vehicle, workplace, public liability)	 Lean, standard, major claims Super and disability Abuse law 	Pers (mo wor liabi
	Class actions	Con & Ei
Emerging Practice Areas	 Professional and medical negligence 	Fam
	 Insolvency 	
	Transport	Los
	 Industrial relations 	

Other Subsidiaries

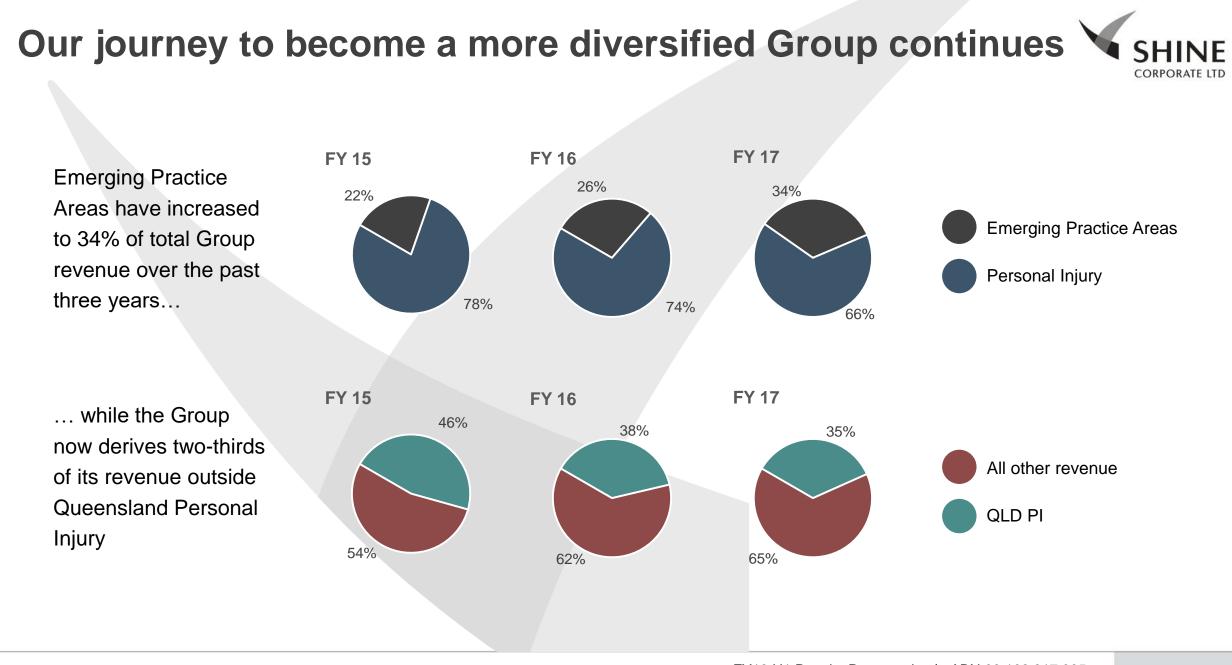
Personal Injury	Sciaccas (QLD)			
(motor vehicle, workplace, public	•	SB Law t/as Stephen Browne (WA)		
liability)	•	Bradley Bayly (WA)		
Commercial, Land & Environment	•	Emanate Legal Services (QLD)		
Family Law	•	Best Wilson Buckley Family Law (QLD)		
Loss Adjustment	•	Risk Worldwide (NZ) – 100%- owned subsidiary September 2016		

FY2018 H1 Highlights: a strong result





EBITDA means Earnings Before Interest, Tax, Depreciation, Amortisation and Impairment. EBITDA is not an IFRS measurement and has not been reviewed by the Group's external auditors. GOCF means Gross Operating Cash Flow (net cash provided by operating activities excluding finance costs and income tax). GOCF is not an IFRS measurement and has not been reviewed by the Group's external auditors.



H1 result driven by our 2018 strategic priorities





- in Emerging Practice Areas and Personal Injury
- National brand with established acquisitions
- Consistent cash flows and strong balance sheet

- family law practice
- Returning to growth program
- team with key industry experience
- Re-execute on • Group learning strategy

- transformation on time and on budget
- Implementing an • innovation hub

- experience with a focus on quality
- Introducing client portal

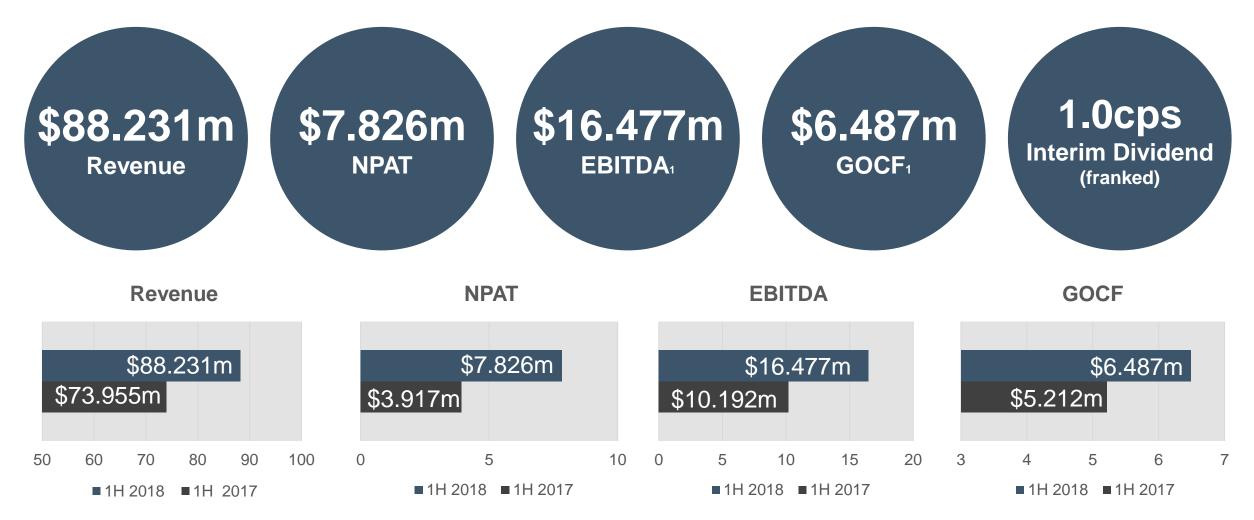


FY18 H1 Financial Results

Ravin Raj – Chief Financial Officer

FY18 H1 Group Results





1. EBITDA means Earnings Before Interest, Tax, Depreciation, Amortisation and Impairment. EBITDA is not an IFRS measurement and has not been reviewed by the Group's external auditors. GOCF means Gross Operating Cash Flow (net cash provided by operating activities excluding finance costs and income tax). GOCF is not an IFRS measurement and has not been reviewed by the Group's external auditors.

FY18 H1 Results Presentation | ABN 93 162 817 905

FY18 H1 Financial Results: Detailed Profit and Loss



	FY18 H1 (\$m)	FY17 H1 (\$m)	Variance (\$m)	Variance (%)
Revenue	88.231m	73.955m	14.276m	↑ 19.30%
NPAT ¹	7.826m	3.917m	3.909m	↑ 99.78%
Impairment Charge	-	5.0m	N/A	N/A
EBITDA ²	16.477m	10.192m	6.285m	↑ 61.73%
Direct Costs	(32.481)m	(28.336)m	(4.145)m	↑ 14.6%
Overheads	(39.264)m	(37.124)m	(2.140)m	↑ 5.8%

- Revenue in FY18 H1 grew by \$14.276m (19.3%) compared to FY17 H1, attributable to organic growth and the Mesh Class Action
- Increase in overheads (flagged earlier) due mainly to increased marketing and investment in innovation
- Direct costs increase in fee earners in line with increase in revenue

¹NPAT means Net Profit After Tax

² EBITDA means Earnings Before Interest, Tax, Depreciation, Amortisation and Impairment. EBITDA is not an IFRS measurement and has not been reviewed by the Group's external auditors.

FY18 H1 Results Overview: Financial Highlights



	FY18 H1	FY17 H1	Variance (%)
Revenue incl. WIP movement (\$m)	88.23m	73.96m	↑ 19.30%
NPAT ¹ (\$m)	7.83m	3.92m	↑ 99.78%
EBITDA ² (\$m)	16.4m	10.19m	↑ 61.73%
Gross Operating Cash Flow ³ (\$m) (GOCF)	6.49m	5.21m	↑ 24.57%
EPS ⁴ (cents)	4.52¢	2.26¢	个 100%
Dividend per share	1.0¢ (franked)	0.6¢ (unfranked)	↑ 66.66%

¹NPAT means Net Profit After Tax

² EBITDA means Earnings Before Interest, Tax, Depreciation, Amortisation and Impairment. EBITDA is not an IFRS measurement and has not been reviewed by the Group's external auditors.

³ GOCF means Gross Operating Cash Flow (net cash provided by operating activities excluding finance costs and income tax). GOCF is not an IFRS measurement and has not been reviewed by the Group's external auditors.

⁴ EPS means Earnings Per Share.

FY18 H1 Financial Results: Balance Sheet

AS AT (\$'000)	31 Dec 17	30 Jun 17
Cash	28,877	14,188
Receivables	13,701	15,458
Work in progress	247,610	226,334
Unbilled disbursements	75,708	64,176
PP&E and other	12,866	13,778
Intangibles	49,388	48,997
Total assets	428,150	382,931
Trade payables	14,714	16,682
Disbursement creditors	53,016	32,102
Borrowings	72,359	52,029
Lease liabilities	49	55
Vendor liabilities	230	3,285
Deferred tax liabilities	69,566	65,259
Provisions	9,635	9,043
Total liabilities	219,569	178,455
Net assets	208,581	204,476

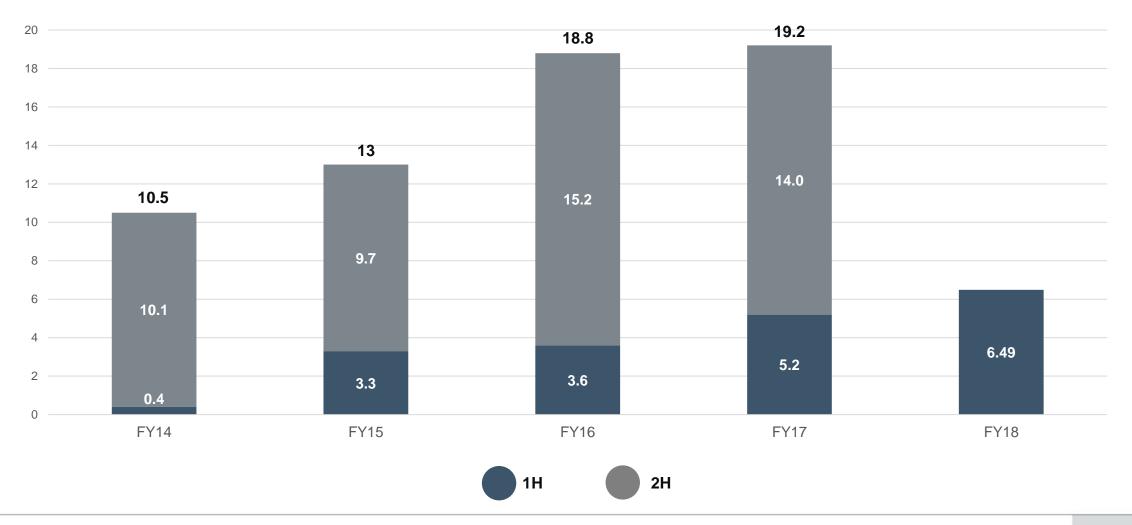


- Cash on hand at 31 December 2017 was \$28.8m
- Net WIP grew by 9% (\$21m) to \$247.6m, primarily from organic growth within Shine Lawyers and the Mesh Class Action
- WIP provisions total \$54.3m (20.8%) of Gross Group WIP
- Net borrowings increased by \$5m mainly due to deferred vendor payments and asset purchases
- Deferred tax liability relates primarily to WIP
- Vendor liabilities final two payments made during the period
- Disbursement creditors grew due to Mesh Class Action and short-term facility

FY18 H1 Financial Results: Gross Operating Cash Flow



GOCF for each half year period (\$m)



Net Debt







Strategic Priorities and Outlook

We are committed to our long term strategy by...



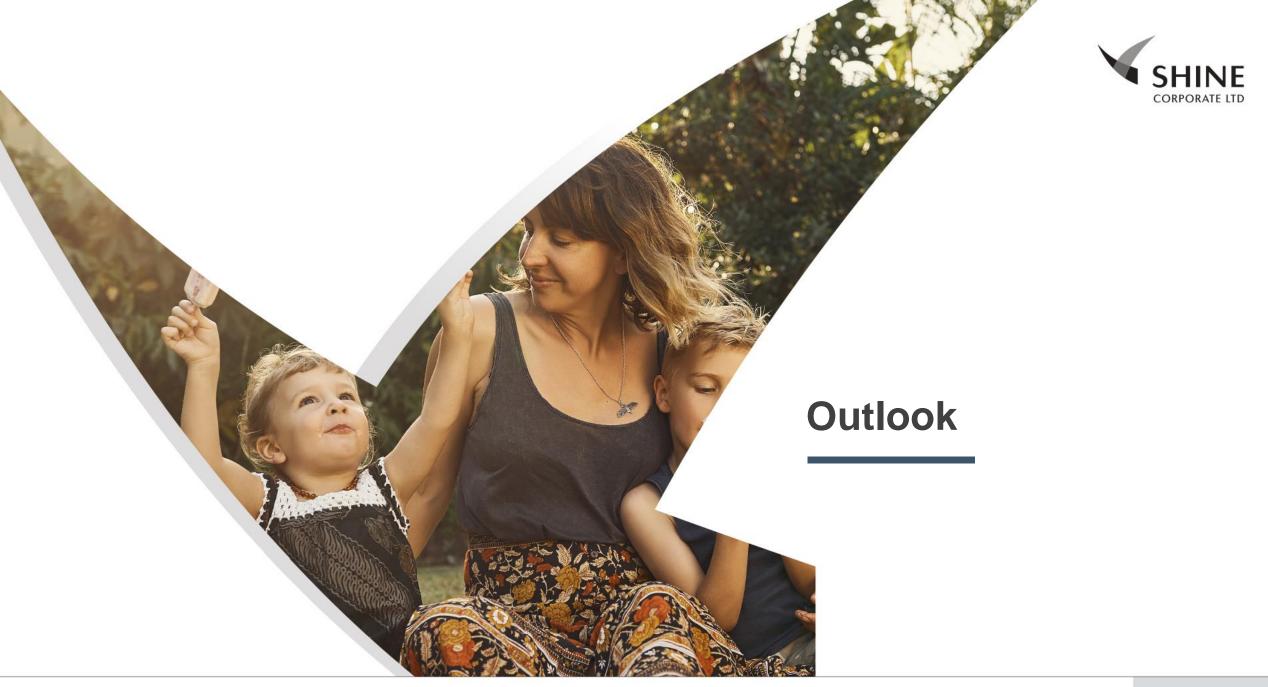
1.	Undertaking a Target Operating Model process across the Group to improve efficiencies and integrate our subsidiary businesses
2.	Improving the capability of our service offerings with better training, client service focus and execution
3.	Identifying growth opportunities both organic and acquisitive
4.	Continuing to improve brand awareness
5.	Capitalising on market opportunities

Marketing & Brand – Shine's Proposition



- Strong brand awareness in key areas of operation
- An integrated portfolio of businesses and services
- Digital strategy to support the client journey
- Increased focus on key strategic partnerships
- Strong ROI focus on all marketing investment to ensure optimum channel approach
- Tighter rigour on intake and focus on client conversion





Outlook 2018: anticipating and responding to change



Operations & Financial	Opportunities & Growth	FY18+ Priorities			
Optimise our business platform	Investment in innovation		Invest in Capital		
Enhance client experience	National marketing and brand strategy	technology	Capital discipline	EPA pipeline	
Strong balance sheet with flexibility	National family law practice Marketing & Branding		na So	Social Justice	
Leadership team with key industry experience	Growing pipeline for class actions and emerging practice areas				
Deleverage with external funding opportunities	Seek value accretive opportunities	Career Pathways	s Shai	Shareholder return	

Outlook

Modest increase over FY17 EBITDA after allowing for increase of key expenditure in marketing and innovation



Questions



Appendices

Source: IBISWorld Industry Report OD5519: Personal and Workplace Injury Lawyers in Australia April 2017

24

PI Market Profile

7%

71%

Market Share

13%

9%

Shine

Other

Slater & Gordon

Maurice Blackburn

23% • Over 55 13%

35 to 54

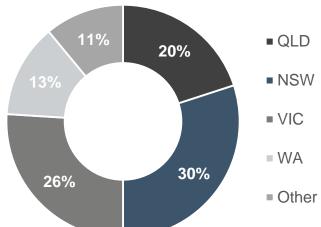
Under 35

Client Market Segmentation

45%

32%

% of Firms / State





Our People



Key Practice Areas

Skills and Capabilities

Australia and New Zealand

- Personal injury (motor vehicle, workplace, public liability)
- Superannuation and disability
- Abuse law
- Class actions
- Product Liability
- Aviation
- Professional and medical negligence
- Bankruptcy and Insolvency
- Transport
- Cycling
- Commercial, land and environment
- Family law
- · Insurance and loss adjustment
- Defamation
- Asbestos

PFAS Contamination

Oakey, Katherine, Townsville, Darwin, Wodonga




Erin Brockovich

PFAS chemicals were present in firefighting foam used by the Department of Defence in training facilities across Australia. The chemicals contaminated local soil and groundwater, negatively impacting residents, their land and their livelihood.

Sustainability and Community





Shine A Light Foundation supports charitable organisations that promote prevention, rehabilitation, education and safety programs for people impacted by injury, injustice and adversity.



Actively supporting schools and sporting organisations as part of promoting health and wellness and community spirit.